
# Build CVC Words ELKOVIN BOXES



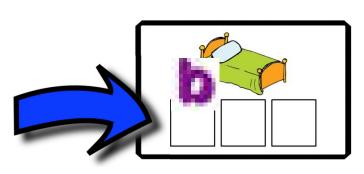
# Elkonin Boxes

Your students can practice building CVC words using short vowel sounds (one box per sound, not necessarily per letter).

### Directions:


- 1. Cut and laminate the boxes for durability.
- 2. Use small letter magnets or other letter tiles to build the words OR write on the laminated cards with whiteboard markers.


3. Read the word when finished.








These can be used individually for word work or in guided reading groups for a warm-up exercise.

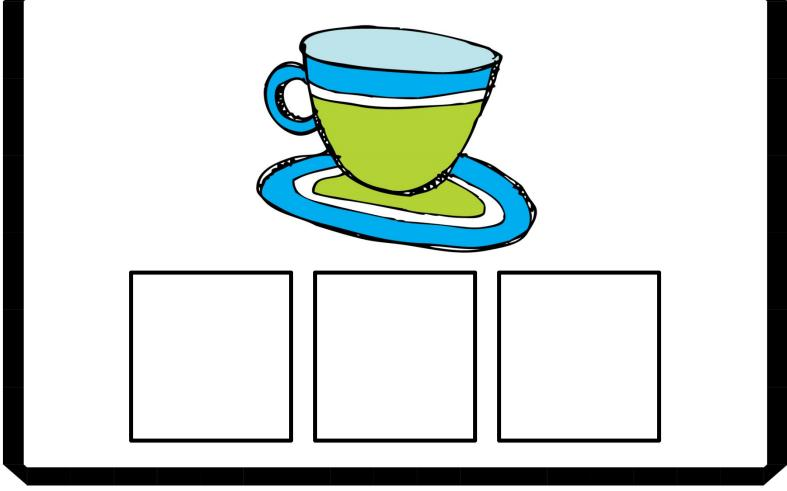











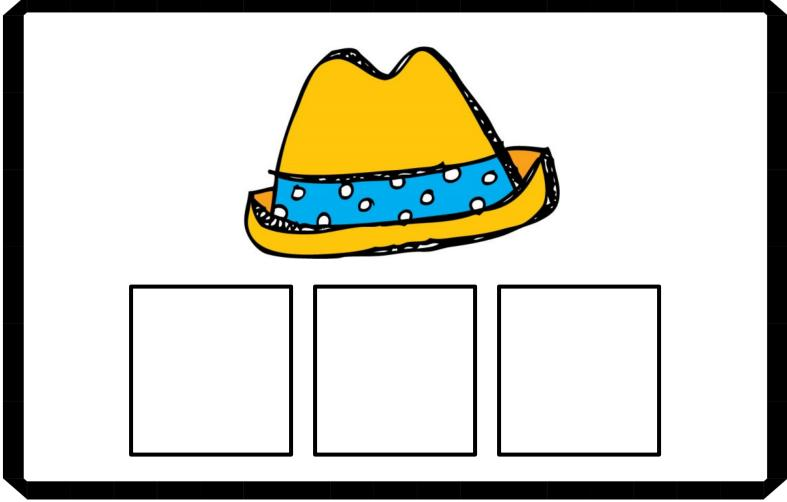











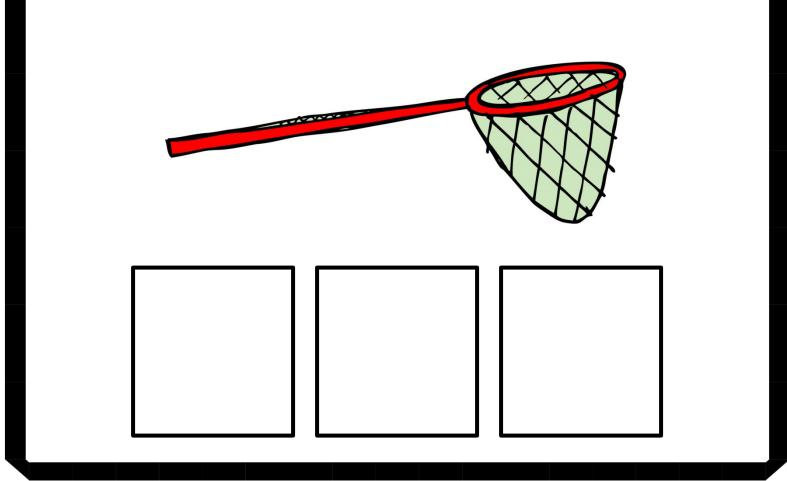




























## Build CVC Words Work Work Games

Thank you so much for downloading these Elkonin boxes! These mats can be printed and used for years to come for guided reading activities, word work, or independent practice. Other morning work packets, easy readers, sight word practice pages, and math packets are available in my teacher store.

I hope that you enjoy the boxes and find them useful. If you have questions about the packet please contact me at: kimberly.dresner@gmail.com or visit my Teacher Shop: Kimberly's Kindergarten. Have a great school year!











### Backgrounds, Fonts & Graphics:

Fonts: Kevin & Amanda, dafont, Fonts'Heachers Clip Art: www.clipartbest.com, KPM Doodles



http://melonheadzillustrating.blogspot.com/